

Thank You!

You have successfully downloaded your document from Workbenchmagazine.com. Below are some tips for Trouble-Free Printing

- 1) Clear printer memory. If you are unable to print this document, turn off your printer for at least 15 seconds and try again.
- **2)** Print two or three pages at a time. If clearing the printer memory didn't help, try printing only two or three pages at one time, rather than sending the entire file
- **3)** If a document is required to be at an accurate scale set the page scaling option to "none" in your printer settings.
- **4)** Get advanced printer help. Visit Adobe Support for instructions in troubleshooting common printer problems.

http://www.adobe.com/support/techdocs/316508.html

WORKBENCH. COTTAGE DRESSER

Issue 271 Volume 58 Number 3 May/June 2002

MATERIALS LIST



CASE

A (2) Side Front Stiles (birch) ³/₄" x 3¹/₄" x 61" B (2) Side Front Sules (birch) 3/4" x 31/2" x 61" C (4) Side Top/Mdl. Rails (birch) 3/4" x 31/2" x 14" ³/₄" x 6" x 14" D (2) Side Bottom Rails (birch) **E** (2) Side Top Panel (beadbd.) $^{1}/_{4}$ " x 14" x 14 $^{3}/_{8}$ " F (2) Side Btm. Panel (beadbd.) $^{1}/_{4}$ " x 14" x 31 $^{1}/_{8}$ " $\frac{3}{4}$ " x $19^{1}/_{16}$ " x 39" G (5) Dividers (birch ply.) /4 × 19¹/₁₆ × 39" ³/₄" × 19¹/₁₆" × 39" ³/₄" × 18" × 38³/₈" ¹/₄" × 39¹/₂" × 54" ³/₄" × 3¹/₂" × 61" ³/₄" × 3²/₄" × H(1) Subtop (birch ply.) I (1) Adj. Shelf (birch ply.) J (1) Back Panel (beadbd.) K(2) Front Face Stiles (birch) M(1) Front Top Rail (birch)

M(1) Front Bottom Rail (birch)

N(5) Edging (birch)

O(1) Adj. Shelf Edging (birch)

7/4 x 3²/₂ x 61

3/₄" x 2³/₄" x 33"

3/₄" x 3¹/₄" x 33"

3/₄" x 3¹/₄" x 33"

3/₄" x 3¹/₄" x 38³/₈" $^{17}_{3}/_{4}$ " x $^{20}_{4}$ " x $^{41}/_{2}$ " $^{3}/_{4}$ " x $^{20}_{4}$ " x $^{3}/_{4}$ " x $^{71}/_{2}$ ft. $^{3}/_{4}$ " x $^{3}/_{4}$ " x 15 ft. $^{1}/_{2}$ " x $^{7}/_{2}$ " x 7 ft. P(1) Top (birch ply.) Q Bullnose Molding (birch) R Cove Molding (birch) S Quarter-Round Molding (birch)

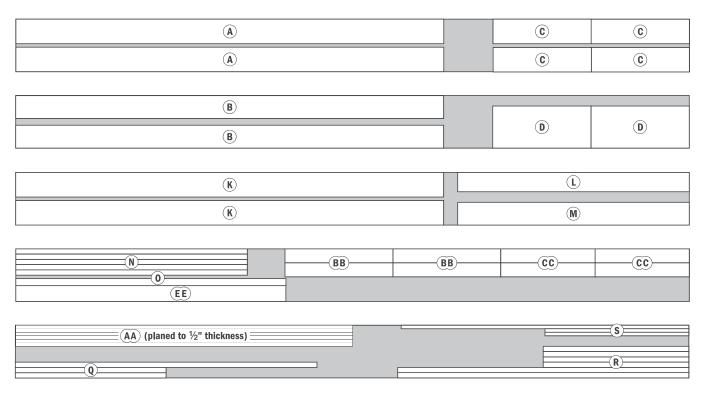
DRAWERS & DOORS

T (8) Fronts & Backs (birch) $^{1}/_{2}$ " x $^{5}/_{8}$ " x $^{325}/_{8}$ " U (8) Sides (birch) $^{1}/_{2}$ " x $^{75}/_{8}$ " x $^{181}/_{4}$ "

HARDWARE

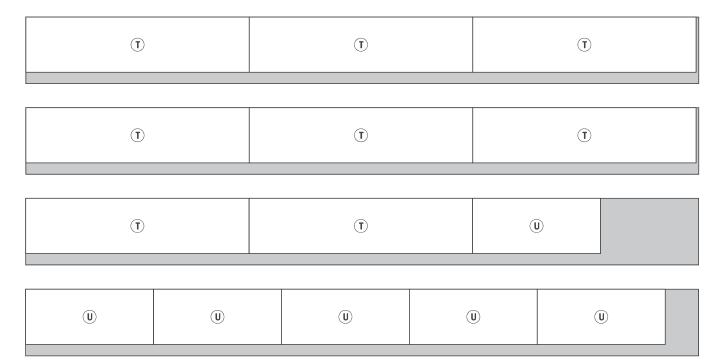
- (10) 1¹/₂" Maple Knobs
- (8) #8 x 2" Fh Woodscrews
- (44) #8 x 1" Fh Woodscrews
- (8) #8 x 1¹/₄" Fh Woodscrews
- (2) #8 x ¹/₂" Fh Woodscrews
- (2) Magnetic Catches/Strike Plates w/Screws
- (4) 2" Brass No-mortise Hinges w/Screws
- (4) ¹/₄" Shelf Supports
- (8) $^{1}/_{2}$ " x $19^{1}/_{16}$ " UHMW Drawer Glides
- (8) 1"-long Brads

CUTTING DIAGRAM



Birch 3/4" x 71/2" x 96" (Qty: 5)



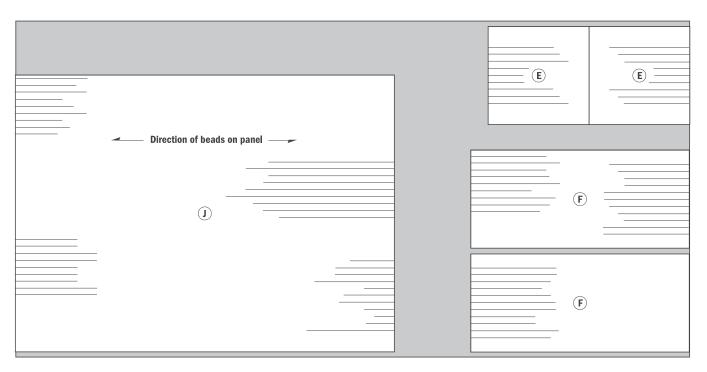


Birch 3/4" x 91/2" x 96" (Qty: 4)




Birch $\frac{3}{4}$ " x $9\frac{1}{2}$ " x 72" (Qty: 1)



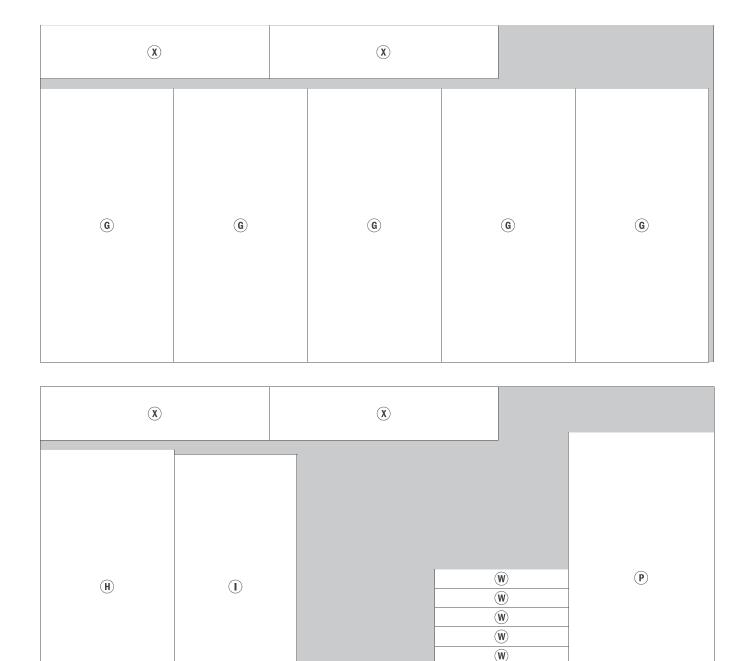


Birch Beadboard 1/4" x 48" x 96" (Qty: 1)

Birch Beadboard 1/4" x 48" x 48" (Qty: 1)



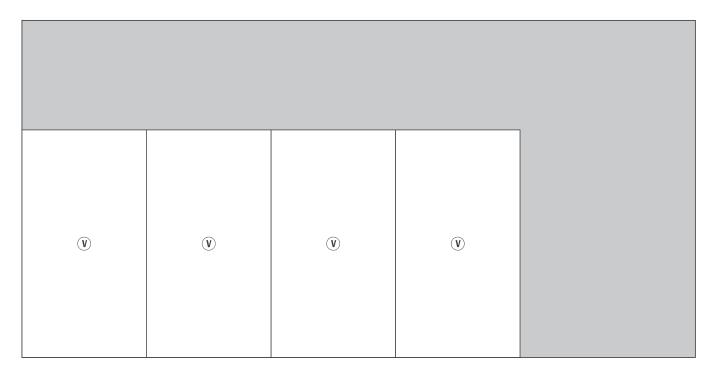




Birch Plywood $\frac{3}{4}$ " x 48" x 96" (Qty: 2)

W W





Birch Plywood 1/4" x 48" x 96" (Qty: 1)